

3.2x1.6mm SMD CHIP LED LAMP

Part Number: KP-3216SYCK

Super Bright Yellow

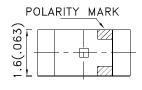
Features

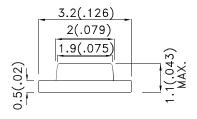
- 3.2mmx1.6mm SMT LED, 1.1mm thickness.
- Low power consumption.
- Wide viewing angle.
- Ideal for backlight and indicator.
- Various colors and lens types available.
- Package: 2000pcs / reel.
- Moisture sensitivity level : level 3.
- RoHS compliant.

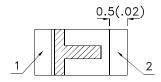
Description

The Super Bright Yellow device is made with AlGaInP (on GaAs substrate) light emitting diode chip.

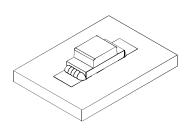
Package Dimensions











- 1. All dimensions are in millimeters (inches).
- 2. Tolerance is ±0.2(0.0079") unless otherwise noted.
- 3. The specifications, characteristics and technical data described in the datasheet are subject to change without prior notice. 4.The device has a single mounting surface. The device must be mounted according to the specifications.

SPEC NO: DSAA5715 **REV NO: V.12 DATE: SEP/21/2010** PAGE: 1 OF 5 CHECKED: Allen Liu APPROVED: WYNEC ERP: 1203000429 DRAWN: F.F.Zhou

Selection Guide

Part No.	Dice	Lens Type	lv (mcd) [2] @ 20mA		Viewing Angle [1]
			Min.	Тур.	201/2
KP-3216SYCK	Super Bright Yellow (AlGalnP)	Water Clear	80	150	120°

- Notes: 1. θ 1/2 is the angle from optical centerline where the luminous intensity is 1/2 of the optical peak value. 2. Luminous intensity/ luminous Flux: +/-15%.

Electrical / Optical Characteristics at TA=25°C

Symbol	Parameter	Device	Тур.	Max.	Units	Test Conditions
λpeak	Peak Wavelength	Super Bright Yellow	590		nm	IF=20mA
λD [1]	Dominant Wavelength	Super Bright Yellow	590		nm	IF=20mA
Δλ1/2	Spectral Line Half-width	Super Bright Yellow	20		nm	I=20mA
С	Capacitance	Super Bright Yellow	20		pF	VF=0V;f=1MHz
VF [2]	Forward Voltage	Super Bright Yellow	2	2.5	V	I=20mA
lr	Reverse Current	Super Bright Yellow		10	uA	V _R =5V

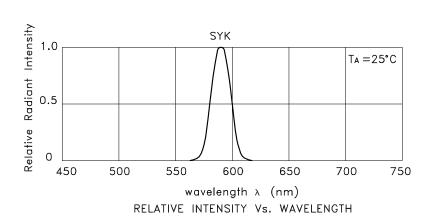
- Notes: 1.Wavelength: +/-1nm. 2. Forward Voltage: +/-0.1V.

Absolute Maximum Ratings at TA=25°C

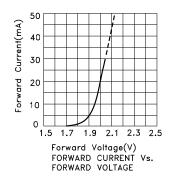
Abolitic maximum Natings at 1A 20 0					
Parameter	Super Bright Yellow	Units			
Power dissipation	75	mW			
DC Forward Current	30	mA			
Peak Forward Current [1]	175	mA			
Reverse Voltage	5	V			
Operating Temperature	-40°C To +85°C				
Storage Temperature	-40°C To +85°C				

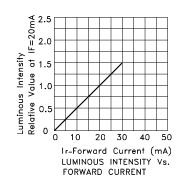
Note: 1. 1/10 Duty Cycle, 0.1ms Pulse Width.

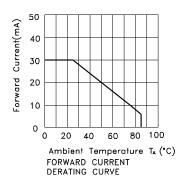
SPEC NO: DSAA5715 **REV NO: V.12** DATE: SEP/21/2010 PAGE: 2 OF 5 APPROVED: WYNEC **CHECKED: Allen Liu** DRAWN: F.F.Zhou ERP: 1203000429

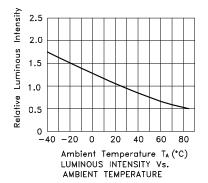


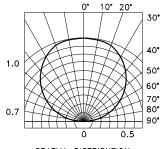
Super Bright Yellow KP-3216SYCK











SPATIAL DISTRIBUTION

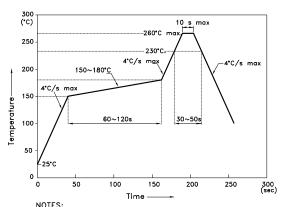
 SPEC NO: DSAA5715
 REV NO: V.12
 DATE: SEP/21/2010
 PAGE: 3 OF 5

 APPROVED: WYNEC
 CHECKED: Allen Liu
 DRAWN: F.F.Zhou
 ERP: 1203000429

KP-3216SYCK

Reflow soldering is recommended and the soldering profile is shown below. Other soldering methods are not recommended as they might cause damage to the product.

Reflow Soldering Profile For Lead-free SMT Process.



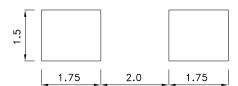
- NOTES:

 1.We recommend the reflow temperature 245°C(+/-5°C). The maximum soldering temperature should be limited to 260°C.

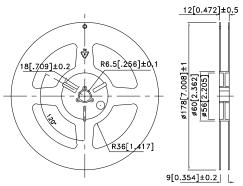
 2.Don't cause stress to the epoxy resin while it is exposed to high temperature.
- to high temperature.

 3.Number of reflow process shall be 2 times or less.

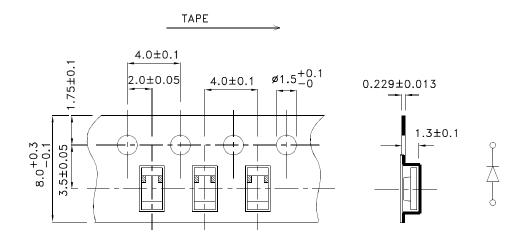
Recommended Soldering Pattern (Units: mm; Tolerance: ± 0.1)



Reel Dimension



Tape Dimensions (Units : mm)

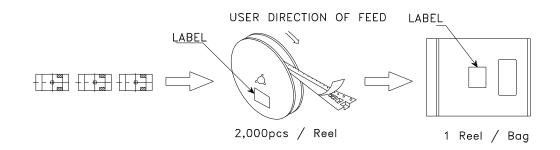


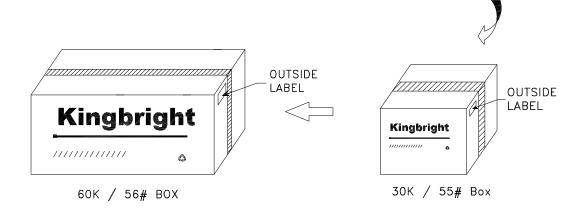
 SPEC NO: DSAA5715
 REV NO: V.12
 DATE: SEP/21/2010
 PAGE: 4 OF 5

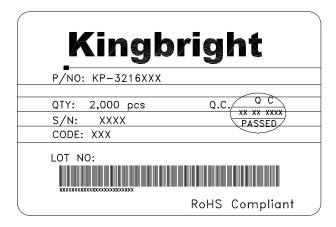
 APPROVED: WYNEC
 CHECKED: Allen Liu
 DRAWN: F.F.Zhou
 ERP: 1203000429

PACKING & LABEL SPECIFICATIONS

KP-3216SYCK







SPEC NO: DSAA5715 APPROVED: WYNEC REV NO: V.12 CHECKED: Allen Liu DATE: SEP/21/2010 DRAWN: F.F.Zhou PAGE: 5 OF 5 ERP: 1203000429